24V 150W / ADT-150A24AA H-A



ADT-150A

Highlights & Features

- Meet efficiency DoE Level VI & CoC Tier 2
- No load power consumption < 0.15 W
- Universal AC input / Full range
- Fully enclosed plastic case
- Protection: short circuit / over voltage / overload/ over temperature

Safety Standards











CB Certified for worldwide use

Model Number: ADT-150A24AA H-A

Unit Weight 405 ±10 grams (14.29±0.35 ounces)

Dimensions (L×W×H): 160 x 76.2 x 25.8 mm

General Description

The ADT Series of AC-DC desktop adapter in compact size. ADT-150A24AA H-A meet the DoE Level VI and CoC Tier 2 energy efficiency requirements with levels up to 92% and the extremely low no-load power consumption below 0.15W. The series conform to major international safety standards according to IEC/EN/UL 62368-1 and IEC/EN/UL 60950-1 approval for ITE. In addition, they also meet the EMI approvals to EN 55032 class B.

Model Information

Model Number	Input Voltage Range	Efficiency Level	Rated Output Voltage	Rated Output Current
ADT-150A24AA H-A	90-264Vac	Level VI & CoC Tier2	24V	6.25A

Model Numbering

ADT -	150	Α	24	Α	Α	H -	Α
Desktop Adapter	Max wattage	Family	Output Voltage	A : Desktop	Input Connector	Output Connector	Standard
for ITE application		Code	24 for 24V		A : C6	H: Tuning fork	
						O.D: 5.5 mm,	
						I.D: 2.5 mm,	
						length: 11.0 mm	



24V 150W / ADT-150A24AA H-A

Specifications

Input Ratings / Characteristics

Nominal Input Voltage	
Input Voltage Range	
Nominal Input Frequency	
	47-63Hz
115Vac	1.85 A
230Vac	1.0 A
115Vac	91.0% typ.
230Vac	92.0% typ.
	89% @ 115Vac & 230Vac
	79% @ 115Vac & 230Vac
	0.15W @ 115Vac & 230Vac
	0.9 @ 230Vac
	No damage
	250uA
	230Vac 115Vac

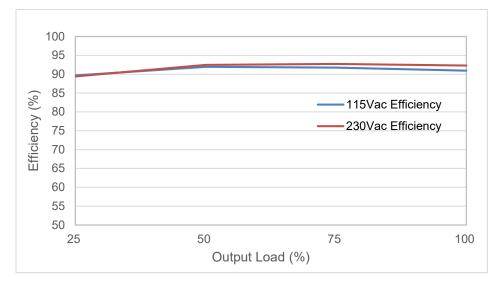


Fig 1. ADT-150A24AA H-A Efficiency versus Output Load



24V 150W / ADT-150A24AA H-A

Output Ratings / Characteristics

Nominal Output Voltage		24V
Output Current		6.25A
Output Power		150W
Line Regulation		± 0.5%
Load Regulation		± 3.0%
DADD* (COMUL)	0 to 40°C	240 mV pk-pk
PARD* (20MHz)	-10 to 0°C	480 mV pk-pk
Start-up Time		1000 ms typ. @ 115Vac 500 ms typ. @ 230Vac
Rise Time (max)		40ms @ nominal input, full load
Hold-up Time (typ.)		30ms @ 115Vac, full load
Transient Responses		$\pm5\%$ @ 0.1A -50% & 50% -100% load change, Slew rate 2.5A/us ,100 to 10KHz, 50% Duty Cycle

^{*}PARD is measured with an AC coupling mode, and in parallel with 0.1uF ceramic capacitor & 47uF electrolytic capacitor.

Mechanical

Case		PC
Dimensions (L × W × H)		160 x 76.2 x 25.8 mm (6.3 x 3 x 1.02 inch)
Unit Weight		405 ±10 grams (14.29±0.35 ounces)
Indicator		N/A
Cooling System		Convection
Output Cable Specification	Connector	Tuning fork (O.D: 5.5 mm, I.D: 2.5 mm, length: 11 mm)
	Length	UL1571 #17AWG , 1800 mm
Input Socket		C6



24V 150W / ADT-150A24AA H-A

Environment

Surrounding Temperature	Operating	-10°C to +60°C	
	Storage	-40°C to +85°C	
Power De-Rating		>40°C de-rated by 2.5%/°C	
Operating Humidity		5%-95% RH (non-condensing)	
Operating Altitude		5,000 meters (16400 feet)	
Ball Impact Test		Test height 130cm, 1 sample 1 time, Steel Ball 500g, Concrete floor	
Drop Test		Test height 100cm, 6 face for each sample, concrete floor Function test pass after drop test	
Shock Test (Non-Operating)		50G, 11ms, 1 shock for each direction	
Vibration (Non-Operating)		5-500Hz, 2.09Grms, 20mins, one cycle for each three axis	

Protections

Overvoltage (max)	33V, Latch mode
Overload / Overcurrent (max)	120-180% , Latch
Over Temperature	Latch Mode
Short Circuit	Latch Mode
Pollution Degree	2
Protection Against Shock	Class I

Reliability Data

MTBF	> 300,000 hrs. per Telcordia SR-332 at Input: 115Vac, Output: 100% load, Ta: 25°C
Expected Cap Life Time	5 years (50% load @ 25°C)



24V 150W / ADT-150A24AA H-A

Safety Standards / Directives

·		IEC/UL/EN 60950-1; IEC/UL/EN 62368-1	
		BSMI CNS14336-1	
		CCC GB4943.1-2011	
		PSE J60950-1 (H29)	
		KC K60950-1	
CE		Comply with EMC Directive 2014/30/EU and the Low Voltage Directive 2014/35/EU	
Galvanic Isolation	I/P to O/P	3000Vac	

EMC

EMC / Emissions		CISPR /EN 55032 Class B
		BSMI CNS13438
		GB/T9254-2008
		KN32
Harmonic Current Emissions	IEC61000-3-2	Class D ; GB17625.1-2003
Immunity to		EN 55024; KN35
Voltage Flicker	IEC61000-3-3	
Electrostatic Discharge	IEC61000-4-2	Level 4 Criteria A ¹⁾
		Air Discharge: 15kV
		Contact Discharge:8kV
Radiated Field	IEC61000-4-3	Level 2 Criteria A ¹⁾
		80MHz-1GHz, 3V/m , 80% AM(1KHz)
Electrical Fast Transient / Burst	IEC61000-4-4	Level 2 Criteria A ¹⁾ : 1kV
Surge	IEC61000-4-5	Level 3 Criteria A ¹⁾
		Common Mode ⁴⁾ : 2kV
		Differential Mode ⁵⁾ : 1kV
Conducted	IEC61000-4-6	Level 2 Criteria A ¹⁾
		150kHz-80MHz, 3Vrms, Sine Wave, 80%, AM modulation
Power Frequency Magnetic Fields	IEC61000-4-8	Level 1 Criteria A ¹⁾
		Magnetic field strength 1A/m
Voltage Dips	IEC61000-4-11	Voltage dips
		70% reduction/0.5 periods (Criterion B ²⁾)
		40% reduction/5 periods (Criterion C ³⁾)
		Voltage short interruptions
		5% reduction/250 periods (Criterion C ³⁾)

¹⁾ Criteria A: Normal performance within the specification limits

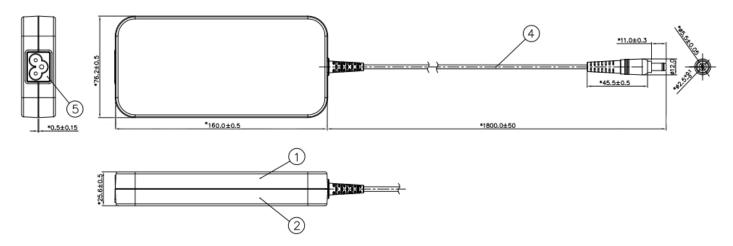


²⁾ Criteria B: Output out of regulation, or shuts down during test. Automatically restore to normal operation after test.
3) Criteria B: Output out of regulation, or shuts down during test. Automatically restore to normal operation after test.
4) Asymmetrical: Common mode (Line to earth)
5) Symmetrical: Differential mode (Line to line)

24V 150W / ADT-150A24AA H-A

Dimensions

L x W x H: 160 x 76.2 x 25.8 mm (6.3 x 3.0 x 1.02 inch)



Engineering Data

Output Load De-rating V.S. Surrounding Air Temperature

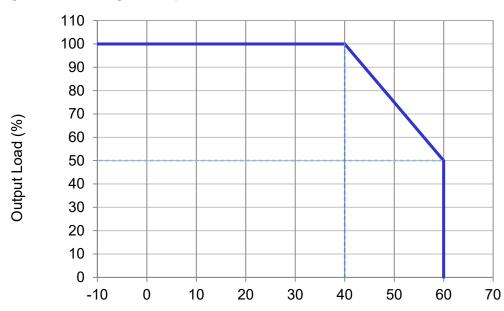


Fig. 1 De-rating for All Mounting Orientation > 40°C de-rate power by 2.5% / °C



24V 150W / ADT-150A24AA H-A

Others

Attention

Delta provides all information in the datasheets on an "AS IS" basis and does not offer any kind of warranty through the information for using the product. In the event of any discrepancy between the information in the catalog and datasheets, the datasheets shall prevail (please refer to www.DeltaPSU.com for the latest datasheets information). Delta shall have no liability of indemnification for any claim or action arising from any error for the provided information in the datasheets. Customer shall take its responsibility for evaluation of using the product before placing an order with Delta.

Delta reserves the right to make changes to the information described in the datasheets without notice.

